

# **DAILY SPICES REPORT**

5 Jun 2024

- JEERA
- DHANIYA
- TURMERIC



Kedia Stocks & Commodities Research Pvt. Ltd.



Research Advisory | White Labelling | Digital Marketing

## **Daily Spices Update**

#### 05 Jun 2024

#### **NCDEX Future Market Update**

Commodity	Expiry	Open	High	Low	Close	% Change
TURMERIC	20-Jun-24	17,200.00	17,352.00	16,548.00	16,804.00	-2.51
TURMERIC	20-Aug-24	17,846.00	17,900.00	17,092.00	17,358.00	-2.51
JEERA	20-Jun-24	28,560.00	28,955.00	28,150.00	28,420.00	-0.63
JEERA	19-Jul-24	27,695.00	27,900.00	27,165.00	27,290.00	-1.23
DHANIYA	20-Jun-24	7,380.00	7,412.00	7,318.00	7,368.00	-0.43
DHANIYA	19-Jul-24	7,468.00	7,514.00	7,420.00	7,464.00	-0.45

#### Spot Market Update

Commodity	Place	Price	% Chg
Jeera	उंझा	28,687.15	0.19
Jeera	जोधपुर	29,875.00	2.14
Dhaniya	गोंडल	7,470.10	0.33
Dhaniya	कोटा	7,679.40	0.38
Turmeric (Unpolished)	निजामाबाद	17,003.25	-0.81
Turmeric (Farmer Polished)	निजामाबाद	17,980.15	-0.75

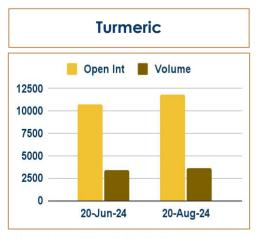
#### **Currency Market Update**

**KEDIA** ADVISORY

Currency	Country	Rates
USDINR	India	83.51
USDCNY	China	7.24
USDBDT	Bangladesh	117.26
USDHKD	Hongkong	7.81
USDMYR	Malaysia	4.70
USDAED	UAE	3.67
EURUSD	Europe	1.09

### **Open Interest Snapshot**

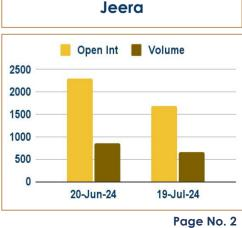
Commodity	Expiry	% Change	% Oi Change	Oi Status
TURMERIC	20-Jun-24	-2.51	-6.85	Long Liquidation
TURMERIC	20-Aug-24	-2.51	7.42	Fresh Selling
JEERA	20-Jun-24	-0.63	-0.26	Long Liquidation
JEERA	19-Jul-24	-1.23	8.29	Fresh Selling
DHANIYA	20-Jun-24	-0.43	-5.57	Long Liquidation
DHANIYA	19-Jul-24	-0.45	8.35	Fresh Selling



Disclaimer: http://bit.ly/2ziDavw

## OI & Volume Chart





kediaadvisory.com

🕥 /kediaadvisory



### **Technical Snapshot**



## BUY JEERA JUN @ 28200 SL 27800 TGT 28700-29200. NCDEX

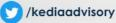
Spread	JEERA JUL-JUN	-1130.00
Observal	lions	
Jeera trad	ling range for the day is 2653	30-29750.
Jeera drop	oped as the expectation of	higher production could weigh on the prices.
China's cu	imin output soared to over 5	55-60 thousand tons from the previous 28-30 thousand tons.
Turkey ant	icipates producing 12-15 the	ousand tons, while Afghanistan's output could double.
In Unjha, a	1 major spot market, the pric	ce ended at 28687.15 Rupees gained by 0.19 percent.

## **Trading Levels**

Commodity	Expiry	Close	R2	R1	PP	\$1	S2
JEERA	20-Jun-24	28,420.00	29310.00	28870.00	28510.00	28070.00	27710.00
JEERA	19-Jul-24	27,290.00	28190.00	27740.00	27450.00	27000.00	26710.00

#### Disclaimer: http://bit.ly/2ziDavw









Page No. 3

## **Technical Snapshot**



## BUY DHANIYA JUN @ 7300 SL 7200 TGT 7400-7500. NCDEX

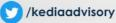
Spread DHANIYA JUL-JUN 96.00	
Observations	
Dhaniya trading range for the day is 7326-7510.	
Dhaniya prices dropped due to good arrivals in major markets.	
Daily arrival of 40000 bags witnessed in Ramganj mandi and around 20000 to 30000 bags coming in Kota.	
Traders are reporting decline in yield highlighting the challenges faced in coriander cultivation	
In Gondal, a major spot market, the price ended at 7470.1 Rupees gained by 0.33 percent.	

### **Trading Levels**

Commodity	Expiry	Close	R2	R1	PP	<b>S</b> 1	S2
DHANIYA	20-Jun-24	7,368.00	7460.00	7414.00	7366.00	7320.00	7272.00
DHANIYA	19-Jul-24	7,464.00	7560.00	7512.00	7466.00	7418.00	7372.00

#### Disclaimer: http://bit.ly/2ziDavw







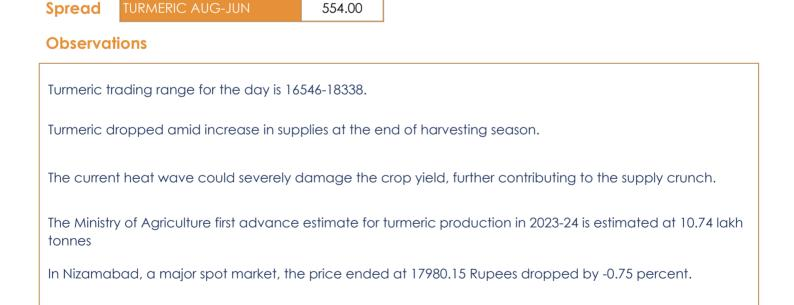


Page No. 4

### **Technical Snapshot**



## BUY TURMERIC JUN @ 16600 SL 16200 TGT 17000-17400. NCDEX



#### **Trading Levels**

Commodity	Expiry	Close	R2	R1	PP	S1	S2
TURMERIC	20-Jun-24	16,804.00	17706.00	17256.00	16902.00	16452.00	16098.00
TURMERIC	20-Aug-24	17,358.00	18258.00	17808.00	17450.00	17000.00	16642.00

#### Disclaimer: http://bit.ly/2ziDavw

kediaadvisory.com







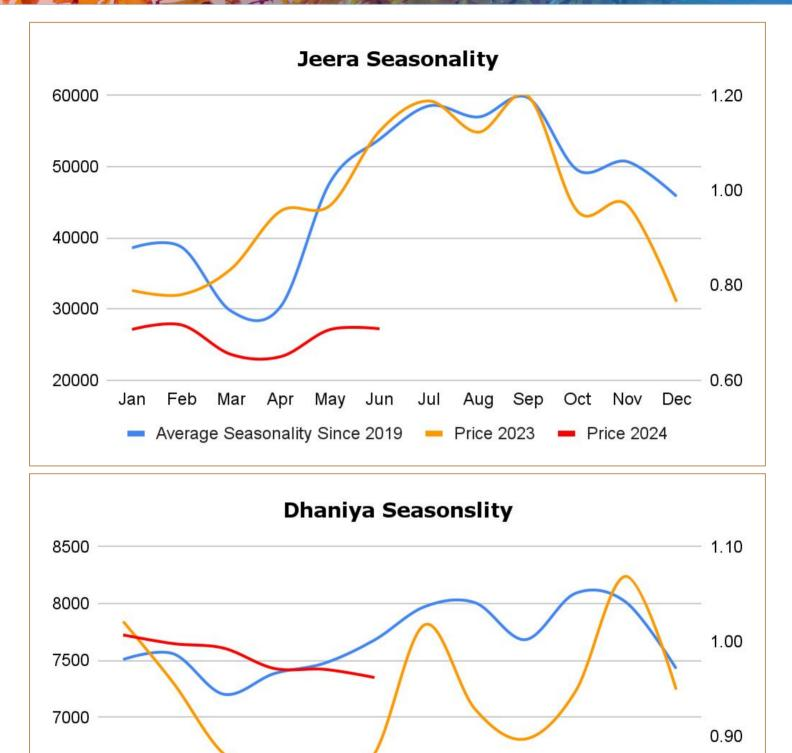


Page No. 5

Seasonality

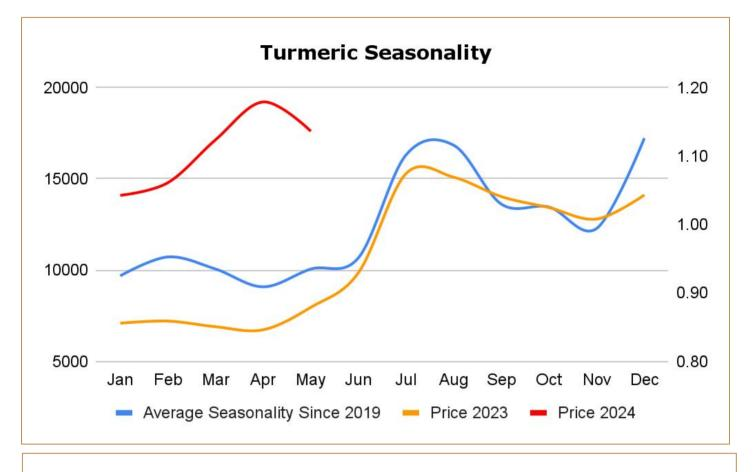
05 Jun 2024

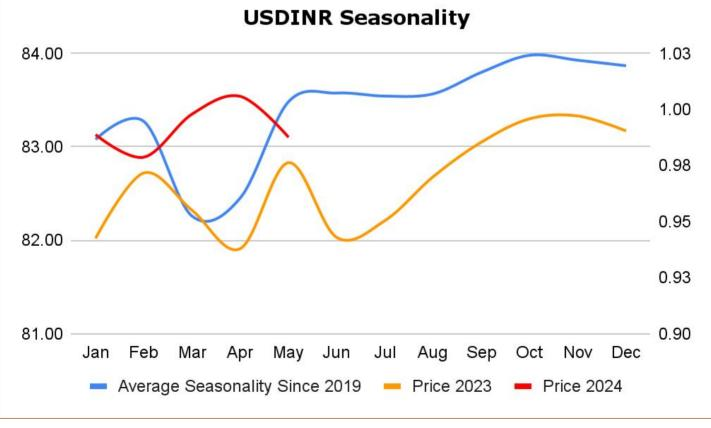
## KEDIA ADVISORY



6500 6000 0.80 Jan Feb Mar Apr May Jun Jul Aug Sep Oct Nov Dec Average Seasonality Since 2019 — Price 2023 — Price 2024 Disclaimer: http://bit.ly/2ziDavw Page No. 6 kediaadvisory.com in @kediaadvisory /kediaadvisory (i) @kediaadvisory /kediaadvisory Seasonality 05 Jun 2024

## **KEDIA** ADVISORY





Page No. 7

Disclaimer: http://bit.ly/2ziDavw

### This Report is prepared and distributed by Kedia Stocks & Commodities Research Pvt Ltd. Our SEBI REGISTRATION NUMBER - INH000006156. for information purposes only. The recommendations, if any, made herein are expressions of views and/or opinions and should not be deemed or construed to be neither advice for the purpose of purchase or sale through KSCRPL nor any solicitation or offering of any investment /trading opportunity. These information/opinions/ views are not meant to serve as a professional investment guide for the readers. No action is solicited based upon the information provided herein. Recipients of this Report should rely on information/data arising out of their own investigations. Readers are advised to seek independent professional advice and arrive at an informed trading/investment decision before executing any trades or making any investments. This Report has been prepared on the basis of publicly available information, internally developed data and other sources believed by KSCRPL to be reliable. KSCRPL or its directors, employees, affiliates or representatives do not assume any responsibility for or warrant the accuracy, completeness, adequacy and reliability of such information/opinions/ views. While due care has been taken to ensure that the disclosures and opinions given are fair and reasonable, none of the directors, employees, affiliates or representatives of KSCRPL shall be liable for any direct, indirect, special, incidental, consequential, punitive or exemplary damages, including lost profits arising in any way whatsoever from the information/opinions/views contained in this Report. The possession, circulation and/or distribution of this Report may be restricted or regulated in certain jurisdictions by appropriate laws. No action has been or will be taken by KSCRPL in any jurisdiction (other than India), where any action for such purpose (s) is required. Accordingly, this Report shall not be possessed, circulated and/ or distributed in any such country or jurisdiction unless such action is in compliance with all applicable laws and regulations of such country or jurisdiction. KSCRPL requires such a recipient to inform himself about and to observe any restrictions at his own expense, without any liability to KSCRPL. Any dispute arising out of this Report shall be subject to the exclusive jurisdiction of the Courts in India.

DISCLAIMER

201 Int 11 11 11

# KEDIA ADVISORY

# **KEDIA STOCKS & COMMODITIES RESEARCH PVT LTD**

Mumbai, India SEBI REGISTRATION NUMBER - INH000006156 For more details, please contact: +91 93234 06035 / 96195 51022 Email: info@kediaadvisory.com

Regd.Off.: 1, 2, 3 & 4, 1st Floor, Tulip Bldg, Flower Valley Complex, Khadakpada Circle, Kalyan-(W), Mumbai-421301